# **Design of General Operating Support System**

Nokyu Seong\*, Yungoo Kim, Jongbeom Lee KHNP Central Research Institute, 70, 1312 beon-gil, Yuseong-daero, Yuseong-gu, Daejeon \*Corresponding author: nokyuseong@khnp.co.kr

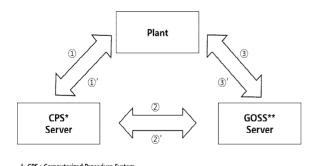
### 1. Introduction

General Operating Procedure (GOP) of Nuclear Power Plant (NPP) provides Main Control Room (MCR) operators with the procedures for start-up operation and shut-down operation. These GOPs are used in full range depending on the operation mode and generally consist of purpose, reference, precautions and limitation, procedures, attachments [1]. In particular, the GOPs used in startup and shutdown operation require the many tasks of MCR operators [2-3].

This paper suggests the conceptual design of General Operating Support System (GOSS) with consideration of characteristics in digital MCR of APR1400.

# 2. Configuration of GOSS

The computer based procedures are applied to the NPP from Shin-Kori 3&4 units. The Korea Hydro Nuclear Power (KHNP) Computerized Procedure System (CPS) consisting of server and clients automatically provides a procedure flow to the MCR operators according to the user's instruction evaluation [4]. The server of GOSS simultaneously receives the procedure flow from the server of CPS and sends the related operation support display to the MCR operators. And also this server receives the indication information and status data of plant and calculates the important equation such as shutdown margin using this information of plant. Figure 1 shows the configuration of GOSS among the GOSS server, plant and CPS server.



\* CPS: Computerized Procedure System
 GOSS: General operating Support System

Fig. 1. Configuration of GOSS

Table I shows the typical sending and receiving data among the plant, CPS server and GOSS server.

Table I: Sending and Receiving data

No.	Data
1)	Information related to the instruction
	(Display, plant status, Heartbeat (HB) etc.)
①'	Requested data, HB etc.
2	Executing Procedure Identification(EPI)
	(GOP.30010002.1.2.1 etc.)
②'	Information related to the EPI
	- Monitoring result of plant status
	- Monitoring result of limiting conditions
	for operation
	- Related technical base for logic condition
	and general operation etc.
3	Information related to the instruction
	(Plant status, Heartbeat (HB) etc.)
③,	Requested data, HB etc.

#### 3. Main features of GOSS

This section describes user interface and main features of GOSS. GOSS can be executed simultaneously in conjunction with CPS or can be executed as a stand-alone machine. GOSS is divided into three main functions which are support displays, monitoring the conditions of plant and references (technical bases, other system procedures, etc.) for the related operation.

And the user interface has multiple panes which can be resizable by user's arrangement and the leftmost pane provides the buttons to call the main functions. Fig. 2 shows the typical user interface of GOSS.




Fig. 2. Typical user interface of GOSS

# 3.1 Support displays

The plant status related to a step or an instruction is shown on the support displays. The display for

shutdown margin calculation is also provided. Fig. 3. The typical window of shutdown margin calculation.

	Previous Status Time 20010000000000000000000000000000000000		Current Status	
			Time 20000000	
	Condition	Result	Condition	Result
Time			000 시간	
Core	DOGO MWD/MTU			
Power	000 %	(-) 0000 %AWA	0.96	
AVG. Time	00000		3 000 C	(±) 0000 %A
Measured	0000 PM		OGOO HY	
Boron density	CODG IIV		0000 IW	(±) 0000 %A
Position	RG-0 000 cm	(-) 0000 %Ak/k	ARI-DOO cm	(-) 0000 %A
Xe Power			<b>OD</b> 0 96	(±) 0000 %A
Sm power			000 96	(±) 0000 %A
항계		(-) DOOD %Ak/k		(-) 0000 %A

Fig. 3. The typical display for shutdown margin calculation.

Support displays can calculate equations using user's input value and plant variable and calculated equations can be sent to other server or printed.

## 3.2 Monitoring the conditions of plant

GOSS monitors the specific conditions of plant which are created by the procedure writers such as Limiting Conditions for Operation (LCO) etc. The example is shown on Figure 4.

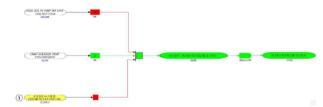


Fig. 4. Suggested arrangement of the console display of  $\ensuremath{\mathsf{APR1400}}$ 

If the condition result is satisfied, GOSS generates the alarm popup on its screen and sends the signal to the server of CPS. However, the confirmation can only be done on one of the systems. Figure 5 shows the suggested arrangement of the operator console display of APR1400.



Fig. 5. Suggested arrangement of the console display of APR1400

# 3.3 Operating experience

Procedure is a kind of guide to operate the plant but it cannot be written in detail. The important procedure is included but all the information such as technical bases, operation experiences cannot be added. This information which is enhances the situation awareness of the plant is provided.

### 4. Conclusions and further works

This paper describes the main features and user interface of GOSS. GOSS provides support display, monitoring function and references information for the general operation to operators. The support information can enhance the situation awareness of the plant and reduce the operators' workload.

GOSS is under development, and Verification and Validation (V&V) will be performed in the Shin-Kori 3&4 simulator after the development of prototype GOSS. The V&V result will be applied to final GOSS version

### **ACKNOWLEDGEMENT**

This work was supported by the Energy Efficiency & Resources of the Korea Institute of Energy Technology Evaluation and Planning (KETEP) grant funded by the Ministry of Trade, Industry and Energy. (No. 20171510102040)

### REFERENCES

- [1] Research of the Technical Bases on General Operating Procedure, Technical Report of Korea Hydro Nuclear Power, A15IP04, 2017
- [2] Seo Ryong Koo, Hyeonmin Kim, Geon Pil Choi, Jung Taek Kim, Journal of Institute of Control, Robotics and Systems 25(9), 2019.9, 789-794.
- [3] Seo Ryong Koo, Jung Taek Kim, Development of Automation System for Nuclear Power Plant Startup and Shutdown Operation, ICORS 2019.
- [4] System Specification for Computerized Procedure System in Shin-Kori 3&4 (DDS1), Korea Hydro & Nuclear Power, 2009.